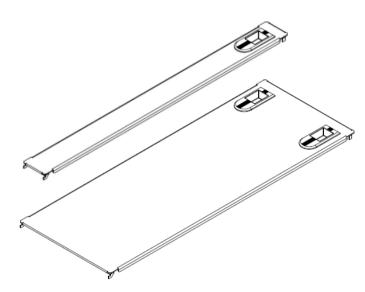


19" Tool less Filler Panels Product Information

Simplified design to enable quick and easy installation or removal.



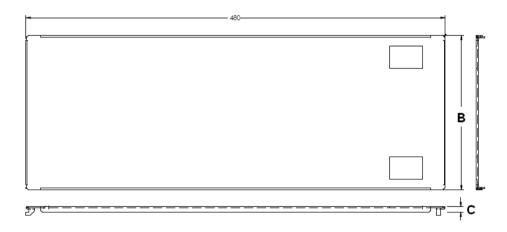
Features

- Gasket in place seals panel against 19" vertical rail, preventing unwanted air leakage.
- Low profile front surface that does not interfere with vertical airflow.
- Available in 1U to 5U
- RoHS compliant
- Conforms to ASTM D610-01 and ASTM B117 (500 hours salt spray test)

Materials/Finish

- High grade cold rolled steel 1.2 mm thickness.
- Powder coat finish preceded by 5 stage iron phosphate pre treatment.
- Standard color is low gloss black. Special colors upon request.

Dimensions



Item	Part Name	Part Code	В	С
1	19" Tool Less Filler Blank Panel 1U	TBLS1UBLK	44	10
2	19" Tool Less Filler Blank Panel 2U	TBLS2UBLK	88	10
3	19" Tool Less Filler Blank Panel 3U	TBLS3UBLK	133	10
4	19" Tool Less Filler Blank Panel 4U	TBLS4UBLK	177	10
5	19" Tool Less Filler Blank Panel 5U	TBLS5UBLK	222	10

The picture con't be displayed.		

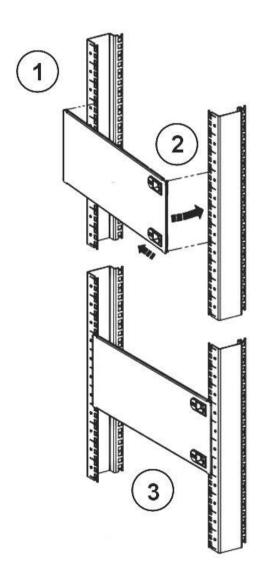


Parts List

Description	Quantity	
19" Tool less filler panel	1 piece	

Installation

- 1. To install, simply guide the pivot feet on the left of blank panel into the square cutouts (within the selected "U" space) on the left 19" vertical mounting channel.
- 2. Pull slide latch completely to the left
- Push blank panel until it was completely touched the front side of 19" vertical mounting rail on the right hand side then release slide latch to lock.



x The picture can't be displayed.		