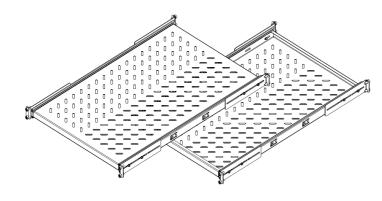


# 19" Mounted Telescopic Shelves



# **Product Information**

A high quality bearing slide mechanism provides smooth and convenient action for our shelves. The mounting kits are installed to back side of the 19" rails.

# **Features**

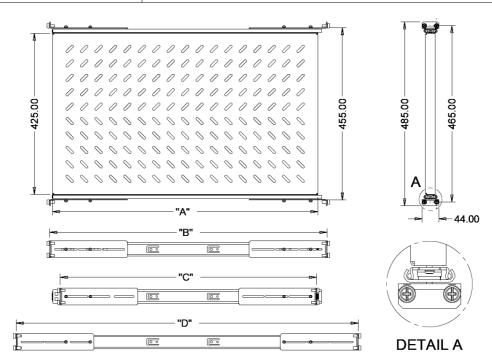
- Adjustable Depth for installation
- 50 kg load rate
- RoHS compliant
- Conforms to ASTM D610-01 and ASTM B117 (500 hours salt spray test)

#### Materials/Finish

- High grade cold rolled steel 1.2 mm thickness
- Powder coat finish preceded by 5 stage iron phosphate pre treatment.
- Standard color is low gloss black. Special colors upon request.

Part Code	Description
CS70028NBLK	19" Telescopic Shelf Vented 700 Deep

## **Dimensions**







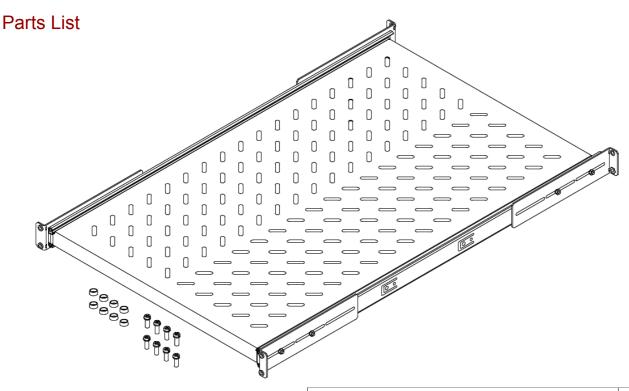
Shelves Depth "A"	Standard "B"	Min "C"	Max "D"
700 mm	731	676	903

A: Shelf depth.

B: Standard distance from front to rear Vertical mounting channel.

C: Minimum distance from front to rear Vertical mounting channel.

D: Maximum distance from front to rear Vertical mounting channel.



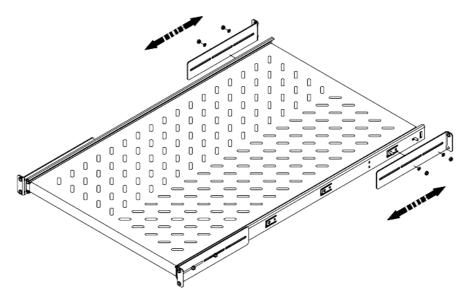
Item	Quantity
1. 19" Mounted Telescopic Shelves	1 set
2. Phillips M6 x 16 pan Screw	8 pieces
3. Plastic Cup washer M6	8 pieces



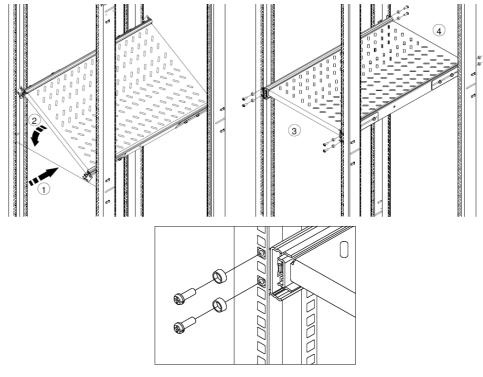


### Installation

1. Adjust the distance between front and rear mounting flange on both sides of telescopic slide to matched with the gap between front and rear Vertical mounting channel.



- 2. Rotate the Shelf 30- 45 degree clockwise.
- 3. Move Shelf inside rack then locate it between front and rear Vertical mounting channel.
- 4. Rotate the Shelf about 30- 45 degree counterclockwise.
- 5. Fix the Shelf with two Phillips M6 x 16 screw and plastic cup washer at each mounting point.



**Note:** Torque 45-50 in lbs

<sup>\*\*</sup>Please be careful when pulling out the shelf with load, ensure the rack is stable to prevent tipping over.

