


Vertical Cable Management 42U with Cable Hoop 3.25" 2U



Product Information

The vertical cable rail provides added versatility for power and cable management.

Features

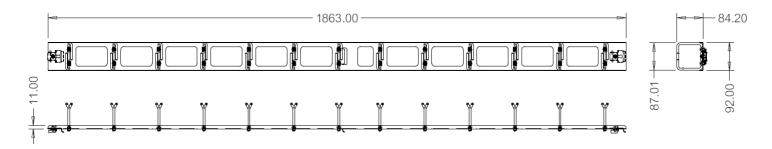
- Zero U 42U height Vertical Cable rail
- 13 round rod cable hoop
- Ideal for high density cable applications.
- Large cutouts for cable routing.
- Quick and easy installation.
- RoHS compliant
- Conforms to ASTM D610-01 and ASTM B117 (500 hours salt spray test)

Materials/Finish

- High grade cold rolled steel.
- Powder coat finish preceded by 5 stage iron phosphate pretreatment.
- Standard color is low gloss black. Special colors upon request.

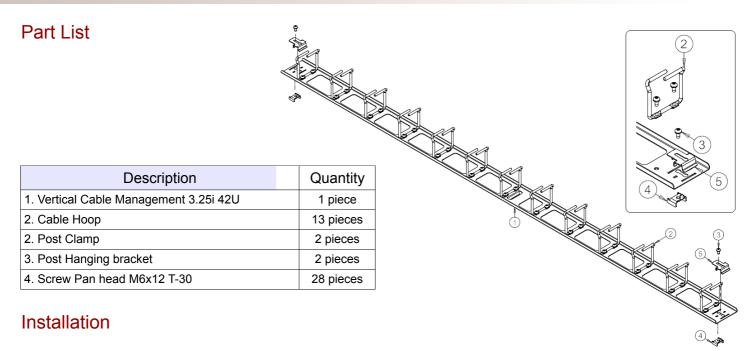
Part Code	Description
VCMH42	Vertical Cable Management 42U with Cable hoop 2U 3.25 inches

Dimensions

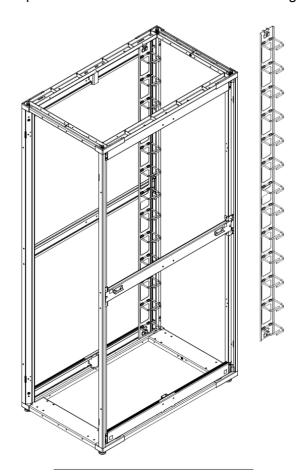








- 1. Lift assembled Vertical cable management up then hang to top, middle and bottom side brace.
- 2. Insert Torx screw driver T-30 tip into the head of T-30 M6 screw at upper Vertical cable management, slide screw driver up until post clamp (inside) were firmly engaged with upper side of top post mounting channel then tighten screw.
 - 3. Do the same process as step 2 at bottom end of Vertical cable management.



Note: Torque 40-50 in lbs

