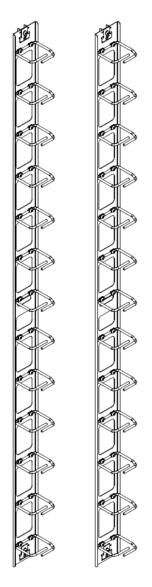


Vertical Cable Management Rail 45U and 47U with 3.25"Cable Hoops



Product Information

The vertical cable rail is a convenient and effective way to manage cables in the cabinet.

Features

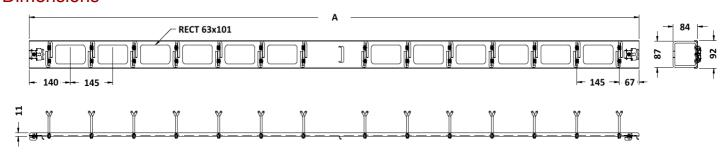
- Zero U installation
- 14 x 3.25" metal rod cable hoop
- Each hoop can hold approximately 180 standard CAT 5e cables.
- Ideal for high density cable applications.
- Large cutouts for cable routing between cabinets.
- Quick and easy installation.
- RoHS compliant
- Conforms to ASTM D610-01 and ASTM B117 (500 hours salt spray test)

Materials/Finish

- High grade cold rolled steel.
- Powder coat finish preceded by 5 stage iron phosphate pretreatment.
- Standard color is low gloss black. Special colors upon request.

Part Code	Description	" A "
VCMH45	Vertical Cable Management Rail 45U with 3.25" Cable hoops	1996
VCMH47	Vertical Cable Management Rail 47U with 3.25" Cable hoops	2085

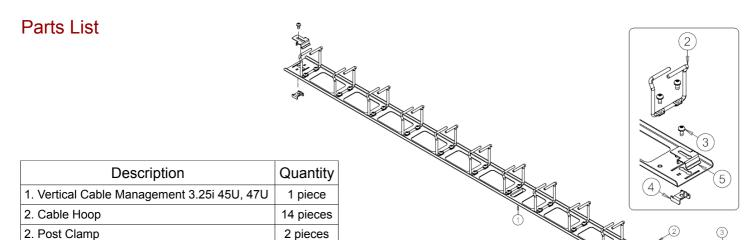
Dimensions





International Inquiries: Email: commce@chevalgrp.com Tel: +66 2315 1504-5 Fax: +66 2315 150





Installation

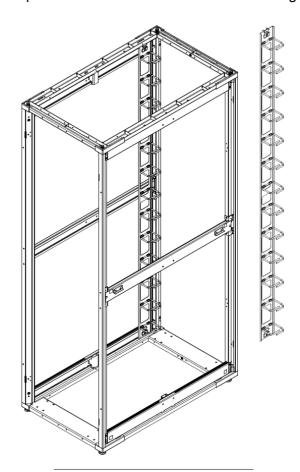
3. Post Hanging bracket

4. Screw Pan head M6x12 T-30

- 1. Lift assembled Vertical cable management up then hang to top, middle and bottom side brace.
- 2. Insert Torx screw driver T-30 tip into the head of T-30 M6 screw at upper Vertical cable management, slide screw driver up until post clamp (inside) were firmly engaged with upper side of top post mounting channel then tighten screw.
 - 3. Do the same process as step 2 at bottom end of Vertical cable management.

2 pieces

30 pieces



Note: Torque 40-50 in lbs

